#### STANISLAUS COUNTY HEALTH SERVICES AGENCY

# SERVICES County AGENCY

"Healthy People in a Healthy Stanislaus"

# Respiratory Virus Surveillance Report

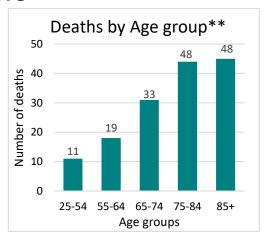
SURVEILLANCE REPORT: Jan 29 - Feb 11

#### Overview

- COVID-19 Cases and Percentage of positive tests have been stable.
- COVID-19 related Emergency Department visits have been stable.
- RSV and Influenza related Emergency Department visits have decreased.
- Wastewater data shows Modesto's and Turlock's average SARS-CoV-2, RSV and Influenza have decreased from last week.

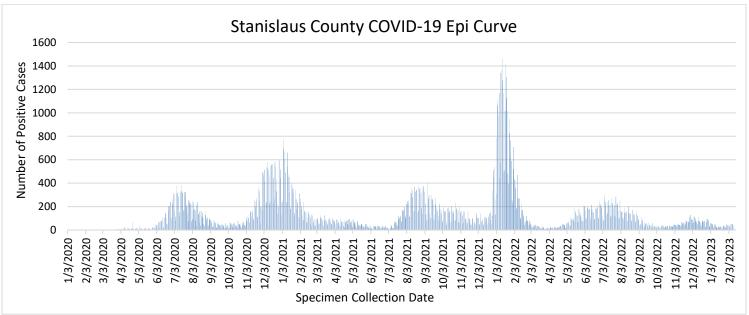
#### **COVID-19 MONITORING**

	Report Weeks			Total		
Age	Count	%	Rate	Count	%	Rate*
0-17	98	16.6%	0.66	24,490	16.9%	163.99
18-44	213	36.0%	1.02	68,013	46.9%	324.71
45-64	163	27.5%	1.26	35,821	24.7%	277.39
65+	116	19.6%	1.56	16,748	11.5%	225.20
Total	592	_	-	145,119	_	_
Deaths	4	-	-	1,944	_	-



<sup>\*</sup>Rate per 1,000 population; Data Source: California Department of Finance

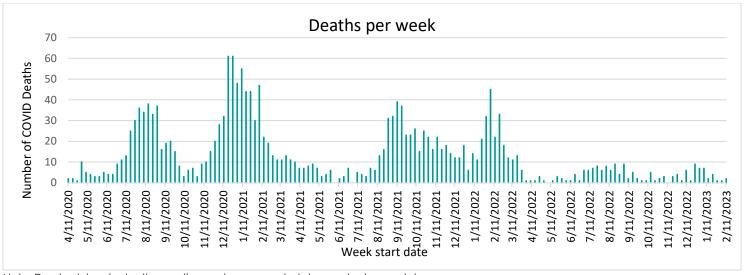
This graph shows the daily number of COVID-19 confirmed cases reported among Stanislaus County residents by episode date.



Note: Due to delays in specimen processing, data may be incomplete.

Reported COVID-19 cases and deaths on this page are those that have been confirmed by Stanislaus County Public Health.

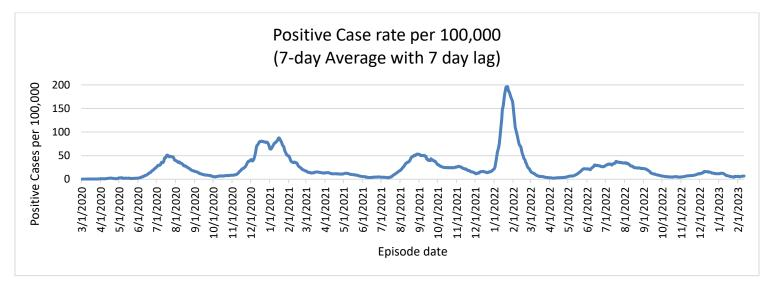
<sup>\*\*</sup> Total Deaths from April 1, 2022, through February 17, 2023. Age groups with less than 10 deaths are not displayed.



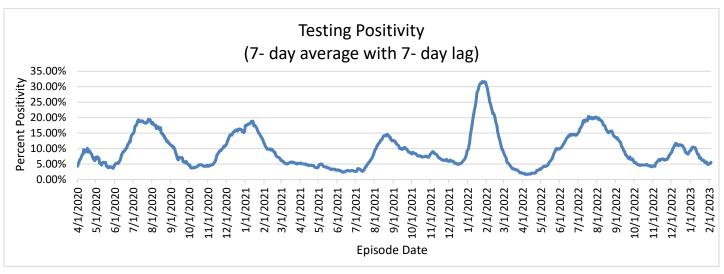
Note: Due to delays in death reporting and assessment, data may be incomplete.

Reported COVID-19 cases and deaths on this page are those that have been confirmed by Stanislaus County Public Health.

The graph below shows positive case rate (number of positive cases per 100,000 county population), 7-day average with 7-day lag, through the report week. This does not include the state adjustments and may vary from state measures.

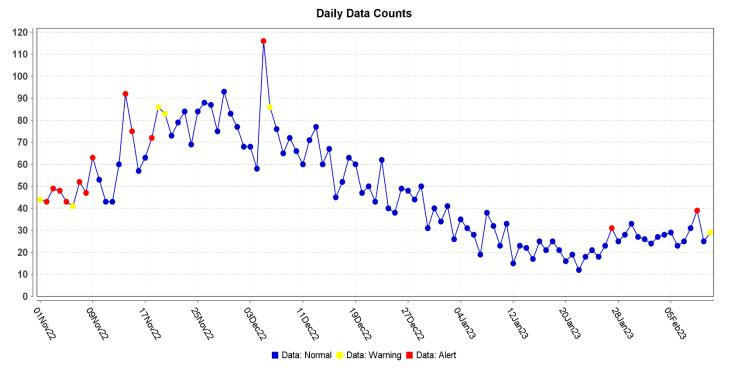


The graph below shows testing positivity (percent of tests that are positive), 7-day average with 7-day lag, through the report weeks. This may vary from state measures.



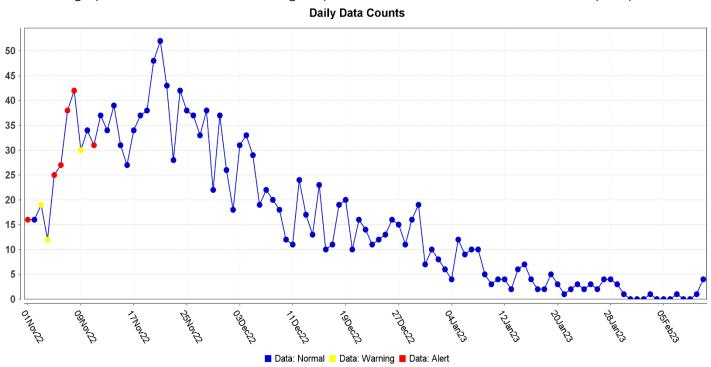
# COMMUNITY MONITORING – EMERGENCY CASES COVID-19 LIKE ILLNESS

This graph shows the number of emergency room visits for COVID-19-like illness for all Stanislaus County Hospitals.



#### **RSV MONITORING**

This graph shows the number of emergency room visits for RSV for all Stanislaus County Hospitals.

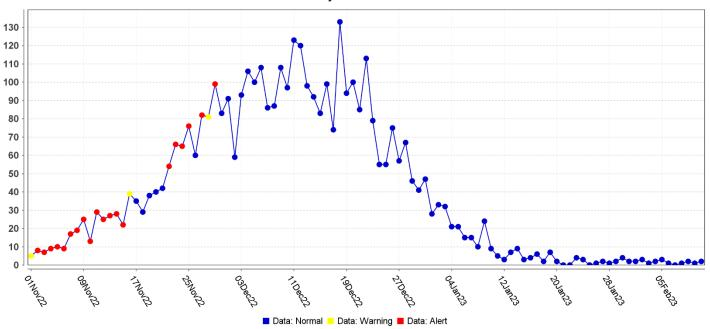


#### INFLUENZA MONITORING

#### Influenza like illness

This graph shows the number of emergency room visits for Influenza-like illness complaints for all Stanislaus County Hospitals.

**Daily Data Counts** 



#### **SEVERE INFLUENZA**

This chart shows the number of people who are in the intensive care unit and deaths for children under 18 from influenza.

	Report Week	This Influenza Year
Intensive Care Unit	0	0
Death under 18 years old	0	0

The influenza year begins MMWR week 40, this year beginning on October 2.

#### Laboratory detections of respiratory viruses other than COVID-19

This chart looks at how many samples were tested for different kinds of influenza-like illness in San Joaquin and Stanislaus during the report week, and how many were positive, in order to monitor what is currently spreading in the area.

	Report V	Veeks	This Influenza Year		
	Samples Tested	Positive Tests	Samples Tested	Positive Tests	
Influenza A	13	0	606	75	
Influenza B	13	0	606	1	
RSV	13	0	181	36	
Parainfluenza	13	1	181	17	
Adenovirus	13	0	181	10	

Last Updated on February 17, 2023

Unrestricted

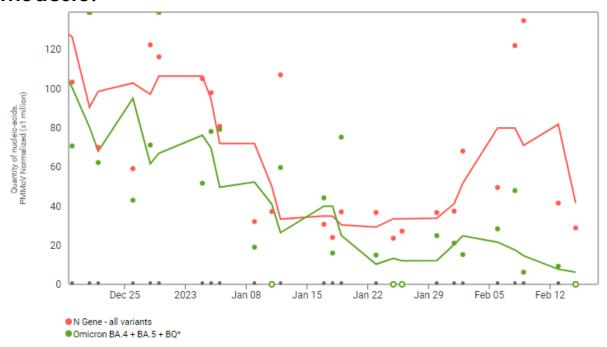
Page 4 of 7

Rhinovirus/Enterovirus	13	4	181	61
Human Metapneumovirus	13	1	181	7
Non-COVID-19 Coronaviruses	0	0	0	0

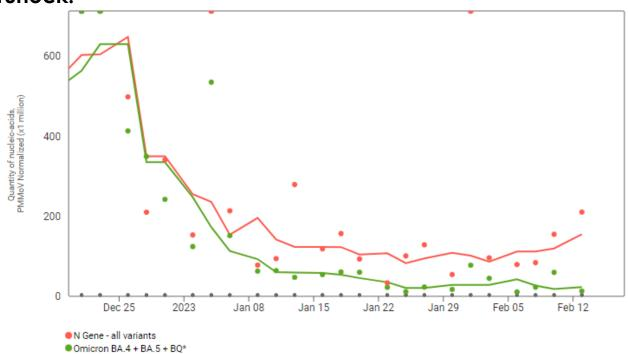
Table reference reflects the San Joaquin Public health lab testing numbers

# COMMUNITY MONITORING – WASTEWATER SURVEILLANCE COVID-19

#### **Modesto:**

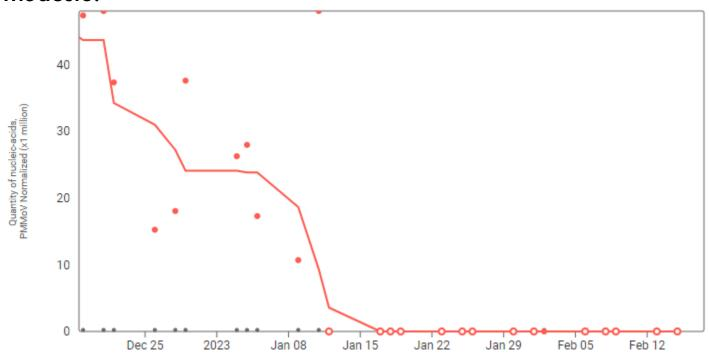


## Turlock:

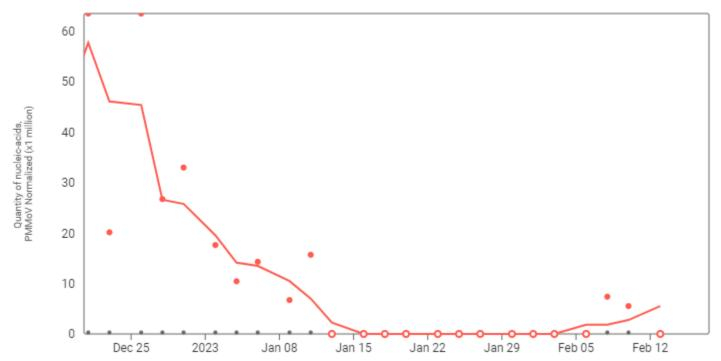


#### **INFLUENZA A**

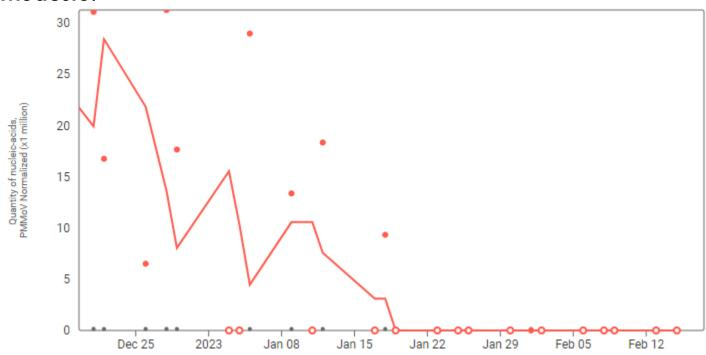
## **Modesto:**



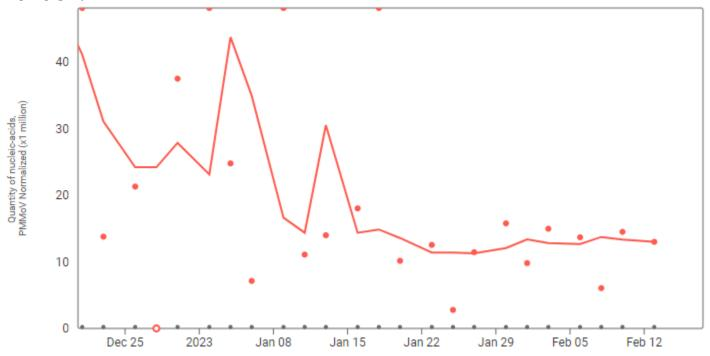
## Turlock:



#### **Modesto:**



# Turlock:



Source: <a href="https://healthycvtogether.org/data-main/">https://healthycvtogether.org/data-main/</a>